
Receipt and Utilization of Foreign Contribution by Voluntary Associations



Annual Report 2009-2010



Prepared by
Ministry of Home Affairs
Foreigners Division
FCRA Wing

CONTENTS

	Foreword		
	Executive Summary	(i)-(ii)	
Chapter – 1	Introduction	1-3	
Chapter – 2	Broad Overview of FCRA	4-8	
Chapter - 3	Major activities during the year	9-10	
Chapter – 4	Various purposes for which the Foreign Contribution is	11-13	
	received	11-13	
Chapter – 5	Analysis of Foreign Contribution Receipts in 2009-2010	14-17	
	Charts		
■ Chart-1	: Receipt of Foreign Contribution	18	
■ Chart-2	: Amount-wise break up of reporting Associations	18	
■ Chart-3	3: Top fifteen donor countries	19	
■ Chart-4	1: Top fifteen donor agencies	20	
■ Chart-5	5 : Top fifteen recipient States/Union Territories	21	
■ Chart-6: Top fifteen recipient Districts 2:			
■ Chart-7	7 : Top fifteen recipient Associations	23	
■ Chart-8	3: Receipt of Foreign Contribution towards top fifteen purposes	24	
■ Chart-9	9 : Trends over last 10 years	25	
	Annexure		
Annex-	1 : Purpose-wise details of utilization of Foreign Contribution	26-27	
Annex-	2 : Donor country purpose-wise details	28-30	
Annex-	3 : Top recipient Associations	31	
■ Annex-4	1 : State/Union Territory-wise details	32	
Annex-	5 : Top recipient Districts	33	
■ Annex-6	5 : Top donor agencies	34	
Annex-	7 : Donor country-wise details	35-37	

FOREWORD

It gives me immense pleasure to present the Annual Report, 2009-2010 on the receipt and utilization of foreign contribution by Associations/NGOs/NPOs registered or granted prior permission under the Foreign Contribution (Regulation) Act (FCRA), 1976/2010. This Report contains data pertaining to the recipient States/Union Territories, donor countries and the purpose for which the foreign contribution has been received. An analysis has also been made of the foreign contribution received and utilized. In addition, brief information relating to the Act and the major activities during the year is also provided.

- 2. The general policy of the Government of India is not to encourage soliciting of foreign contribution. If, however, it is intended for bonafide welfare activities, foreign contribution can be received either by obtaining registration or prior permission from the Central Government under FCRA.
- 3. The endeavor of the Ministry has been to bring in transparency and accountability in the operation of the Act while ensuring national security. The FCRA Wing is making a concerted effort towards improving the delivery of services to the stakeholders by using IT tools. Several initiatives have been taken in this regard whereby an on-line facility for filing of applications for the grant of registration and prior permission under FCRA, filing of FC-3 returns on the receipt and utilization of foreign contribution as well as a provision for on-line enquiry about the status of the case is already in place. The FCRA Wing has now been tasked to undertake a comprehensive Business Process Re-engineering of its functions in order to simplify, streamline and standardize the extant decision making processes by electronic case management and workflow automation.
- 4. I am confident that this compilation will be useful to all concerned. A copy of this Report is being uploaded on this Ministry's web-site http://mha.nic.in/fcra.htm for the benefit of various stakeholders. Suggestions/comments to improve the contents of future Annual Reports are welcome.
- 5. I would also like to place on record my appreciation for the hard work put in by the Foreigners Division in preparing this Report.

New Delhi, (R.K. Singh)

Dated the 11th January, 2012 Home Secretary

EXECUTIVE SUMMARY

(Annual Report for 2009-10)

Introduction

Foreign Contribution is regulated under the provisions of the Foreign Contribution (Regulation) Act, 2010 and the Foreign Contribution (Regulation) Rules, 2011. Till 30th April, 2011, receipt and utilisation of foreign contribution used to be regulated under the provisions of the Foreign Contribution (Regulation) Act, 1976 (FCRA, 1976) and the Foreign Contribution (Regulation) Rules, 1976. Thereafter, FCRA, 1976 was repealed. Foreign contribution is now regulated under the provisions of the Foreign Contribution (Regulation) Act, 2010 (FCRA, 2010) and the Foreign Contribution (Regulation) Rules, 2011 (FCRR, 2011). Both FCRA, 2010 and FCRR, 2011 have come into force simultaneously with effect from 1st May, 2011 through notifications in the Gazette of India [S.O. 999 (E) dated the 29th April, 2011] and G.S.R. 349 (E) dated the 29th April, 2011]. While the basic features of the repealed Act have generally been retained, the FCRA, 2010 is an improvement over the repealed Act as more stringent provisions have been made in order to prevent misutilisation of the foreign contribution received by any person. The purpose of the Act/Rules is to regulate and ensure that the receipt and utilisation of foreign contribution by institutions, Associations and other voluntary organizations as well as acceptance of foreign hospitality by individuals working in important areas of national life (like judges, public servants, office bearers of political parties, members of legislature, etc.) is in a manner consistent with India's values as a sovereign democratic republic. The primary purpose of this Act is to ensure that foreign contribution is utilized for bonafide activities without compromising on concerns for national security. The Act has put into place a system of screening to ensure that the Associations or office bearers thereof do not divert the foreign contribution towards activities detrimental to national interest. FCRA, 2010 has done away with the concept of a 'permanent' registration. A five-year validity has been stipulated for all Associations registered earlier. The Act has also stipulations for proactive disclosure of information in respect of foreign contributions exceeding Rs. 1(one) crore received by any NGO in a year.


Salient Features

Data pertaining to receipt and utilization of foreign contribution for 2009-10 has been compiled. Its salient features are as below:

- I. A total of **38436** Associations have been registered under the Foreign Contribution (Regulation) Act upto 31.3.2010. During the year 2009-10, **2022** Associations were granted registration and **388** Associations were granted prior permission to receive foreign contribution.
- II. **21508** Associations reported a total receipt of an amount of **Rs.10,337.59 crore** as foreign contribution. This includes Associations which received Nil amount.
- III. Among the States and the Union Territories, the highest receipt of foreign contribution was reported by **Delhi** (**Rs. 1815.91 crore**), followed by **Tamil Nadu** (**Rs. 1663.31 crore**) and **Andhra Pradesh** (**Rs. 1324.87 crore**).
- IV. Among the districts, the highest receipt of foreign contribution was reported by Chennai (Rs. 871.60 crore), followed by Bengaluru (Rs. 702.43 crore) and Mumbai (Rs. 606.63 crore).
- V. The list of donor countries is headed by the USA (Rs. 3105.73 crore) followed by Germany (Rs. 1046.30 crore) and UK (Rs. 1038.68 crore).

- VI. The list of foreign donors is topped by the Gospel For Asia Inc, USA (Rs. 232.71 crore) followed by the Fundacion Vicente Ferrer, Barcelona, Spain (Rs.228.60 crore) and the World Vision Global Centre, USA (Rs.197.62 crore).
- VII. Among the Associations which reported receipt of foreign contribution, the highest amount of foreign contribution was received by the World Vision of India, Chennai, Tamil Nadu (Rs.208.94 crore), followed by the Rural Development Trust, Ananthapur, A.P. (Rs.151.31 crore) and Shri Sevasubramania Nadar Educational Charitable Trust, Chennai, T.N. (Rs. 94.28 crore).
- VIII The highest amount of foreign contribution was received and utilized for Establishment Expenses (**Rs. 1482.58 crore**), followed by Rural Development (**Rs. 944.30 crore**), Welfare of Children (**Rs. 742.42 crore**), Construction and Maintenance of school/college (**Rs.630.78 crore**) and Grant of Stipend/scholarship/assistance in cash and kind to poor/deserving children (**Rs. 454.70 crore**).

-CHAPTER - 1



INTRODUCTION

CHAPTER - 1

INTRODUCTION

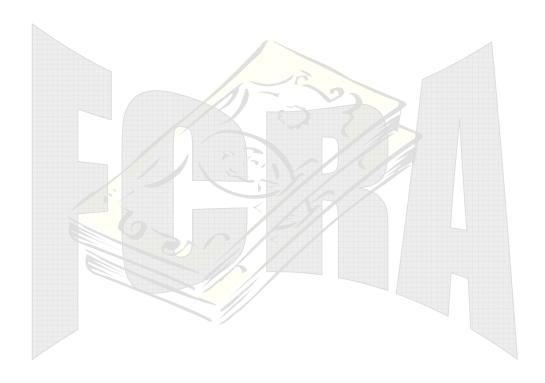


- 1.1 An Association with a definite cultural, economic, educational, religious or social programme can accept foreign contribution either by obtaining registration or prior permission from the Central Government under the Act. Such Associations are required to submit annual accounts (duly audited) in the prescribed form to the Central Government within nine months of the closure of the financial year i.e. by the 31st December of the subsequent financial year.
- 1.2 FCRA Wing of the Foreigners' Division, MHA brings out an Annual Report on the receipt and utilization of foreign contribution by Associations. The Annual Report is prepared on the basis of the annual returns furnished by the Associations under section 12(1) of FC(R) Act, 2010 read with Rule 17 (1) of FC(R) Rules, 2011, for carrying out different activities and programmes as per their respective charters. The report also contains State/UT-wise, purpose-wise and donor/country-wise analysis of receipt and utilization of foreign contribution. Since the data in the Annual Report is based on the annual returns submitted by Associations, which are audited and verified by the Chartered Accountants, the figures are accepted for inclusion in the report. Therefore, the figures included in this report are a compilation and analysis of data furnished by various Associations and does not represent any primary data generated by the Ministry of Home Affairs.
- 1.3 The figures in this Report are based on the annual returns submitted by 21,508 out of 38,436 Associations for the year 2009-2010, which were registered under FCRA up to 31.3.2010, and 388 Associations which were granted prior permission during the year. Therefore, the Report may not reflect the complete picture of foreign contribution received in the country

during the year but provides information about the foreign contribution received by Associations, which have reported the receipt and utilization of foreign contribution. The number of Associations which reported receipt of foreign contribution during 2007-2008 and 2008-2009 were 18796 and 20088 respectively.

- 1.4 Though, the number of Associations reporting receipt and utilization of foreign contribution is increasing; yet, it is a matter of concern that a large number of registered Associations still do not submit their statutory annual returns mandated by the law. This deficiency is being suitably addressed, to ensure that all registered Associations discharge their mandated obligation by submitting their statutory annual returns on time. Accordingly, around 21,000 defaulter Associations which are registered under FCRA but had not submitted their mandatory annual returns for the years 2006-07, 2007-08 and 2008-09, were served with show cause notices. Action is being taken to examine their replies, for cancellation of the registration certificates.
- Although there is no centralised database on the number of NGOs in the country and the quantum of finance involved in their operations, unofficial figures indicate that there are over 20 lakh NGOs registered under Societies' Registration Act, Trust Act etc. and thus, the number of NGOs registered under FCRA would be less than 2 per cent of the total number of NGOs. Since the NGOs actually work independently outside the Government, it is expected that the NGOs should be self-regulating and law abiding. One of the objectives of the National Policy on the Voluntary Sector is to 'encourage NGOs to adopt transparent and accountable system of governance and management'. While it is not proper to make sweeping generalizations, it is necessary to note that the NGO sector in India is vulnerable to the risks of money laundering and terrorist financing. Therefore, necessary steps for rigorous enforcement as well as coordination with foreign countries for law enforcement will continue. Our efforts for coordination with State Police organisations and other speacialised organisations will also continue towards this direction. Provisions of FCRA and the Rules are displayed on the website of the Ministry. The website also contains FAQs and replies so that legitimate NGOs will find the information useful.

CHAPTER - 2



BROAD OVERVIEW OF FCRA

CHAPTER – 2

BROAD OVERVIEW OF FCRA

The Foreign Contribution (Regulation) Act, 2010 consists of a framework for regulating and controlling the acceptance and utilization of foreign contribution and foreign hospitality. The salient features of the Act are described below:

2.2 Foreign Contribution

The Act regulates receipt of foreign contribution by the following broad categories of Associations/individuals:

(i) Category I (Section 3):

Section 3 of the Act prohibits receipt of foreign contribution by the following categories of persons:

- (a) Candidates for election;
- (b) Correspondents, columnists, cartoonists, editors, owners, printers or publishers of registered newspapers;
- (c) Judges, Government servants or employees of any Corporation or any other body controlled or owned by the Government;
- (d) Members of any legislature;
- (e) Political parties or office-bearers thereof;
- (f) Organizations of a political nature as may be specified under subsection (1) of Section 5 of the Act by the Central Government;
- (g) Associations or companies engaged in the production or broadcast of audio news or audio visuals or current affairs programmes through any electronic mode, or any other electronic form as defined in clause (r) of sub-section (i) of Section 2 of the Information Technology Act, 2000 or any other mode of mass communication;
- (h) Correspondents or columnists, cartoonists, editors, owners of the Associations or companies referred to in clause (g); and
- (i) Individuals or Associations who have been prohibited from receiving foreign contribution.

ii) Category II [Section 11]:

Section 11 of the Act provides that no Association having a definite cultural, economic, educational, religious or social programme can receive foreign contribution without seeking registration or prior permission from the Central Government.

Any Association which has a definite programme for carrying out specific activities, which may fall in the five generic categories as mentioned above, may seek registration or prior permission for receipt of foreign contribution. After grant of registration or prior permission under the Act, the Association is permitted to receive foreign contribution only in the single Bank Account mentioned in the order for registration or prior permission granted by the Central Government. This account number would be the same as has been intimated by the organisation in their application for registration/prior permission. However, one or more accounts, in one or more scheduled banks, may be opened for utilizing the foreign contribution provided that no funds other than the foreign contribution received shall be deposited in such account or accounts. An Association which has received foreign contribution is also required to inform the Central Government of the amount of each foreign contribution received by it, the sources thereof, the manner in which such foreign contribution was received and the purposes for which such foreign contribution was utilized by it.

(iii) Category III (Sections 9 and 12):

Section 9 of the Act empowers the Central Government to prohibit any individual or Association not specified in Section 3 from accepting any foreign contribution, or to require any Association specified in Section 11 to receive foreign contribution only after obtaining prior permission of the Central Government. Such prohibition or requirement for prior permission is made only after the Central Government is satisfied that the receipt of foreign contribution by such Association or person or class of persons, as the case may be, is likely to prejudicially affect:

- (i) the sovereignty and integrity of the nation; or
- (ii) the security, strategic, scientific or economic interest of the State; or
- (iii) harmony between religious, racial, social, linguistic or regional groups, castes or communities; or
- (iv) friendly relation with any foreign State; or
- (v) the public interest; or
- (vi) freedom or fairness of election to any legislature; and

that the acceptance of foreign contribution-

- (a) shall not lead to incitement of an offence;
- (b) shall not endanger the life or physical safety of any person.

2.3 Foreign Hospitality

'Foreign hospitality' as defined in the Act means any offer, not being a purely casual one, made in cash or kind by a foreign source for providing a person with the cost of travel to any foreign country or territory or with free boarding, lodging, transport or medical treatment.

The Act regulates acceptance of foreign hospitality by certain individuals, which includes members of a legislature, office-bearers of a political party, judges, government servants or employees of any Corporation, while visiting any country or territory outside India. Such individuals can receive foreign hospitality only with the prior permission of the Central Government. Prior permission is not required when such individuals are to receive any emergent medical aid on account of a sudden illness contracted during foreign visit, but they are mandated to intimate the Central Government within one month from the date of receipt of such hospitality. The intimation shall include the source from which and the manner in which such hospitality was availed by the recipient.

2.4 Monitoring of Receipt and Utilization of Foreign Contribution

One of the purposes of the Act is to ensure that the foreign contribution received by an Association for a specific purpose is not misused or diverted for any activity detrimental to the national interest. The Associations registered and those granted prior permission under the Act are required to submit audited annual returns within 9 months of the closure of the financial year. The information includes details of receipt and utilization of foreign contribution along with the corresponding Balance Sheet and the Receipts & Payments Account duly audited by a Chartered Accountant. A certificate from a Chartered Accountant that the accounts of the Association have been maintained as prescribed by the Act is mandatory.

A Monitoring Unit in the FCRA Wing has been designated to monitor the receipt and utilization of foreign contribution. This is done through a scrutiny of the audited annual returns in the prescribed forms filed by the Associations and wherever necessary, through field inspections of the books of accounts and records of the Associations. The scrutiny of accounts is done in respect of some randomly selected Associations and such Associations which are reported upon adversely by the field agencies.

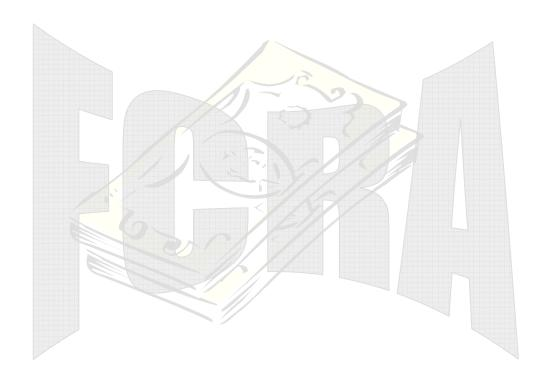
A detailed inspection of the books of accounts and the records of the Association under Section 23 is conducted in those cases where *prima facie* violation of the provisions of FC(R) Act, 2010 is established. These inspections have twin objectives – one, to educate the Associations in respect of *bonafide* errors and two, to detect and prosecute willful violators. The main emphasis of the inspection is to ensure that the foreign contribution is utilized judiciously and in conformity with the declared aims and objectives of the Association.

Organizational structure of FCRA Wing

The FCRA Wing is a part of the Foreigners Division in the Ministry of Home Affairs. The Joint Secretary (Foreigners) is the Head of the Division. The organizational structure of the FCRA Wing within the overall administrative hierarchy of the Ministry of Home Affairs is given below:

		Home Min	ister		
	Minist	ter of State for	Home Affairs		
		Home Secre	etary		
	Addit	ional Secretary	(Foreigners)		
	Joi	nt Secretary (F	Foreigners)		
	Deputy Se	cretary (Foreig	n Contribution)		
FCRA-I	FCRA-II	FCRA-III	Monitoring Unit		
Section	Section	Section			
(Compilation of data from FC-3 returns, foreign hospitality and change of name/address/bank)	(Grant of Registration)	(Policy and Grant of Prior Permission)	I		

CHAPTER - 3



MAJOR ACTIVITIES DURING THE YEAR

CHAPTER – 3

MAJOR ACTIVITIES DURING THE YEAR

During the year 2009-10 the following major activities were performed:

- I. **2022** Associations were granted registration to receive foreign contribution under the FCRA, 1976.
- II. **388** Associations were granted prior permission to receive foreign contribution under the FCRA, 1976.
- III. **2722** individuals were granted permission to avail foreign hospitality and **1411** Associations were granted permission to change their Name/Address/Bank/Bank Account under the FCRA, 1976.
- IV 12 Associations were inspected u/s 14 of FCRA, 1976 by the officers of the Ministry of Home Affairs for verification of the books of accounts & records of the Associations.


3.2 **FCRA on-line**

FCRA online services were introduced on **29.09.2006** to put in place a user-friendly system and bring in more transparency, accountability, and effectiveness in the functioning of FCRA Wing. This facility initially had the provision only for online submission of applications for the grant of registration and filing of annual returns relating to receipt and utilization of foreign contribution. On **12.11.2007**, the on-line facility was extended to include the filing of applications seeking prior permission.

Presently, the FCRA On-line of the MHA has following the facilities:-

- i) On-line filing of application for registration;
- ii) On-line filing of application for prior permission;
- iii) On-line filing of the statutory annual FC-3 returns relating to receipt and utilization of foreign contribution;
- iv) On-line status enquiry; and
- v) Uploading of approval letters communicating registration/prior permission.

CHAPTER - 4



VARIOUS PURPOSES FOR WHICH THE FOREIGN CONTRIBUTION IS RECEIVED

CHAPTER – 4

VARIOUS PURPOSES FOR WHICH THE FOREIGN CONTRIBUTION IS RECEIVED

Foreign contribution is received for various purposes by the recipient Associations. The table given below depicts in descending order, 15 major purposes for which foreign contribution was received and utilized by Associations during 2009-10:

RECEIPT OF FOREIGN CONTRIBUTION TOWARDS MAJOR FIFTEEN PURPOSES DURING THE YEAR 2009-10				
PURPOSE	Foreign			
	Contribution			
	(Rs. in crore)			
Establishment Expenses	1482.58			
Rural Development	944.13			
Welfare of Children	742.42			
Construction and maintenance of school/college	630.78			
Grant of stipend/ scholarship/ assistance in cash and kind to				
poor/deserving children	454.70			
Research	358.46			
Awareness about AIDS/ Treatment and rehabilitation of	330.01			
persons affected by AIDS				
Welfare of orphans.	298.16			
Relief/Rehabilitation of victims of natural calamities	266.77			
Non-formal education projects/coaching classes.	232.28			
Construction/ Running of hospital/dispensary/clinic.	227.86			
Construction/Repair/Maintenance of places of worship	206.22			
Holding of free medical/ health /family welfare/				
immunization camps.	200.52			
Construction and running of hostel for poor students.	192.53			
Welfare/Empowerment of women.	192.43			

Purpose-wise analysis

4.2 Amongst the purposes for which foreign contribution was received and utilized, the highest amount of foreign contribution was utilised for Establishment Expenses (Rs.1482.58 crore) followed by Rural Development (Rs 944.13 crore), Welfare of Children (Rs. 742.42 crore), Construction and maintenance of school/college (Rs 630.78 crore) and Grant of stipend/scholarship/assistance in cash and kind to poor/deserving children (Rs 454.70 crore).

The purpose-wise details of utilization of foreign contribution are shown in $\mathbf{Annex} - \mathbf{1}$. The details of purpose-wise donations from various donor countries are at $\mathbf{Annex} - \mathbf{2}$.

4.3 These figures have been captured from the amounts indicated under various standard heads of utilization prescribed in the annual returns. The returns have not been received from nearly 16,928 organizations for which appropriate action is being taken for non-compliance of their statutory obligations. Further, some Associations, which have reported receipt and utilization of foreign contribution, have not classified utilization appropriately under the respective standard heads and, therefore, such amount has been shown under the miscellaneous head. Thus, these figures may not accurately reflect the utilization of foreign contribution under the specific standard heads; however, they do represent a statistical trend.

CHAPTER - 5

ANALYSIS OF FOREIGN CONTRIBUTION RECEIPTS IN 2009-10

CHAPTER-5

ANALYSIS OF FOREIGN CONTRIBUTION RECEIPTS IN 2009-10

During the year 2009-10, **21508** Associations reported receipt of foreign contribution amounting to Rs. **10337.59** crore. Among the Associations, which have reported receipt of foreign contribution, the World Vision of India, Chennai, Tamil Nadu received the highest amount of foreign contribution (**Rs.208.94 crore**), followed by the Rural Development Trust, Ananthapur, A.P. (**Rs. 151.31 crore**), the Shri Sevasubramania Nadar Educational Charitable Trust, Chennai, T.N. (**Rs. 94.28 crore**) the Believers Church India, Pathanamthitta, Kerala (**Rs. 88.45 crore**) and Caruna Bal Vikas, Chennai, Tamil Nadu (**Rs.82.60 crore**)

During the year, 133 Associations received foreign contribution in excess of Rs. 10 crore, 179 Associations between Rs. 5 and Rs. 10 crore, 1594 Associations between Rs. 1 crore and Rs. 5 crore, and 12327 below Rs. 1 crore. Out of 21508 Associations, 7275 have reported 'Nil' receipt of foreign contribution. The summary data on receipts and utilisation of the foreign contribution in respect of the Associations which have received more than Rs. 1 crore in a financial year has been placed in the website http://mha.nic.in/fcra.htm. The receipt of foreign contribution by 25 major recipient Associations is given in **Annex** – 3.

5.2 An analysis of foreign contribution received in various States/Union Territories indicates that Delhi reported the highest receipt of foreign contribution (Rs. 1815.91 crore) followed by Tamil Nadu (Rs. 1663.31 crore), Andhra Pradesh (Rs. 1324.87 crore), Karnataka (Rs. 982.96 crore) and Maharashtra (Rs. 920.98 crore). The State / Union Territory wise details on receipt of foreign contribution are shown in **Annex – 4**.

Details of the number of Associations which reported receipt of foreign contribution and the amount of foreign contribution received by them during the year in the following 15 major recipient States/Union Territories are as under:

State/Union Territory	Number of	Amount received
	Associations	(Rs. in crore)
Delhi	1385	1815.91
Tamil Nadu	3218	1663.31
Andhra Pradesh	2521	1324.87
Karnataka	1581	982.96
Maharashtra	1702	920.98

State/Union Territory	Number of Associations	Amount received (Rs. in crore)
Kerala	1632	891.83
West Bengal	1821	558.72
Gujarat	1011	393.97
Uttar Pradesh	1305	217.87
Orissa	1240	214.32
Jharkhand	465	159.65
Himachal Pradesh	109	145.02
Madhya Pradesh	419	142.62
Bihar	832	138.78
Rajasthan	374	127.79

5.3 The amount of foreign contribution received by various Associations in the predominantly tribal States and Union Territories during the year is shown below:

State/Union Territory	Amount
	(Rs. in crore)
Orissa	214.32
Jharkhand	159.65
Madhya Pradesh	142.62
Meghalaya	63.91
Nagaland	29.03
Arunachal Pradesh	9.04
Mizoram	8.38
Dadra & Nagar Haveli	1.09
Lakshadweep	0.00

5.4. An analysis of the data indicates the following five major recipient Districts in the country:

(i)	Chennai	(Rs. 871.60 crore)
(ii)	Bengaluru	(Rs. 702.43 crore)
(iii)	Mumbai	(Rs. 606.63 crore)
(iv)	Ananthapur	(Rs. 414.15 crore)
(v)	Kolkata	(Rs. 341.20 crore)

The details in respect of the top 25 recipient districts in the country are shown at **Annex-5.**

Details in respect of foreign donors and donor countries

5.5 The list of foreign donors is headed by the Gospel for Asia, USA (Rs.232.71 crore) followed by the Fundacion Vincente Ferrer, Barcelona, Spain (Rs. 228.60 crore), the World Vision Global Centre, USA (Rs. 197.62 crore), the Compassion International, USA (Rs. 131.57 crore) and the HCL Holding Private Ltd., Mauritius (Rs. 94.28 crore). Details in respect of the top 25 foreign donors are shown in **Annex – 6**.

The five major donor countries are USA (Rs. 3105.73 crore), Germany (Rs. 1046.30 crore), UK (Rs. 1038.68 crore), Italy (Rs. 583.47 crore) and the Netherlands (Rs. 509.46 crore). The donor country-wise details are shown in **Annex** – **7.**

Analysis of the Last Three Years' Data

- 5.6 From the analysis of the data for the last three years i.e. from 2007-08 to 2009-10, it emerges that:
- a) The United States of America continues to be the biggest donor country.
- b) The World Vision International, USA has contributed the maximum amount of foreign contribution as a donor organization.
- c) The National Capital Territory of Delhi has received the highest amount of foreign contribution.
- d) Among the Districts, Chennai has received the highest amount of foreign contribution.
- e) Among the recipient Associations, the World Vision of India, Chennai received the highest amount of foreign contribution.
- f) 'Establishment Expenses' is the biggest sector for which foreign contribution was utilised.

A comparative analysis of the receipt and utilization of foreign contribution is illustrated in Charts 1 to 9.

R	RECEIPT OF FOREIGN CONTRIBUTION				
Year	Amount (Rs. In Crore)	% Increase over previous year			
	, ,				
2001-02	4871.90	7.42			
2002-03	5046.50	3.58			
2003-04	5105.50	1.17			
2004-05	6256.68	22.55			
2005-06	7877.57	25.91			
2006-07	11007.43	39.73			
2007-08	9663.46	(-) 14.76			
2008-09	10802.67	11.79			
2009-10	10337.59	(-) 4.30			

<u>Chart –2</u>

AMOUNT-WISE BREAK-UP OF REPORTING ASSOCIATIONS					
Year	Below Rs. 1 crore	Between Rs. 1-5 crore	Between Rs. 5-10 crore	Above Rs. 10 crore	
2001-02	14761	721	77	59	
2002-03	15650	798	76	66	
2003-04	16187	818	83	57	
2004-05	17373	985	112	70	
2005-06	17258	1070	143	99	
2006-07	17343	1341	170	142	
2007-08	17101	1399	167	129	
2008-09	18161	1590	204	133	
2009-10	19602	1594	179	133	

Chart-3

TOP FIFTEEN DONOR COUNTRIES					
Foreign Contribution (Rs. in crore)					
	2009-10 2008-09 2007-08				
Country		Country		Country	
USA	3105.73	USA	3433.30	USA	2928.03
Germany	1046.30	UK	1130.68	UK	1268.59
UK	1038.68	Germany	1103.36	Germany	971.02
Italy	583.47	Italy	547.19	Italy	514.89
Netherlands	509.46	Netherlands	512.82	Netherlands	414.12
Spain	437.25	Spain	436.83	Spain	400.91
Switzerland	302.06	Switzerland	370.00	Switzerland	363.71
Canada	297.98	Canada	303.27	Canada	275.61
France	189.12	France	193.39	France	195.94
Australia	148.28	UAE	145.78	Australia	137.73
UAE	133.15	Australia	130.05	Belgium	99.57
Belgium	122.05	Belgium	124.17	Austria	99.29
Austria	112.10	Austria	106.23	Sweden	88.62
Sweden	105.79	Sweden	102.97	UAE	78.84
Mauritius	101.02	Ireland	69.36	Ireland	77.10

TOP FIFTEEN DONOR AGENCIES			
Fo	oreign cont	ribution (Rs. in crore)	
Donor's Name & Country	2009-10	Donor's Name & Country	2008-09
Gospel For Asia Inc., USA	232.71	World Vision International, USA	705.52
Fundacion Vicente Ferrer, Barcelona, Spain	228.60	Gospel For Asia Inc., USA	595.91
World Vision Global Centre, USA	197.62	Fundacion Vicente Ferrer, Barcelona, Spain	458.70
Compassion International, USA	131.57	Shyam Shyam Dham Samiti, India	358.92
HCL Holdings Private Ltd., Mauritius	94.28	Compassion International, USA	347.43
M/s Om Foundation, USA	63.96	Fundacion Vicente Ferrer, Spain	240.67
Population Service International , USA	50.91	Action Aid International, UK	227.55
Oxfam GB, UK	44.52	BAPS Inc., USA	198.51
Save The Children, UK	44.15	Christian Children Fund, USA	197.27
EED-Evangeischer Entwickkugsdienst e.v., Germany	44.01	Plan International, USA	190.91
Univercity of Manitoba, Canada	41.11	Om Foundation, USA	187.81
Bill & Melnda Gates Foundation, USA	39.70	Ahmadiyya Muslim Association, UK	178.48
Plan International, USA	38.61	Mata Amritanandmai Centre, USA	176.09
SOS Kinderdorf International, Austria	34.01	The global Fund to Fight Aids Tuberculosis and Malaria, Switzerland	165.57
Wort & Tat Allgemeinel Mission Geselischaft, Germany	29.48	Oxfam India Trust, UK	162.61

Chart-5

TOP FIFTEEN RECIPIENT STATES / UNION TERRITORIES					
	Foreign Contr	ibution (Rs. in crore)		
STATE/UT	2009-10	STATE/UT	2008-09		
Delhi	1815.91	Delhi	2012.82		
Tamil Nadu	1663.31	Tamil Nadu	1649.27		
Andhra Pradesh	1324.87	Andhra Pradesh	1244.20		
Karnataka	982.96	Karnataka	1008.96		
Maharashtra	920.98	Kerala	990.75		
Kerala	891.83	Maharashtra	953.36		
West Bengal	558.72	West Bengal	597.53		
Gujarat	393.97	Gujarat	464.31		
Uttar Pradesh	217.87	Orissa	228.11		
Orissa	214.32	Uttar Pradesh	225.48		
Jharkhand	159.65	Bihar	160.82		
Himachal Pradesh	145.02	Madhya Pradesh	160.43		
Madhya Pradesh	142.62	Jharkhand	153.70		
Bihar	138.78	Rajasthan	137.87		
Rajasthan	127.79	Himachal Pradesh	128.55		

TOP FIFTEEN RECIPIENT DISTRICTS							
Forei	Foreign Contribution (Rs. in crore)						
DISTRICT	2008-09						
Chennai (Madras)	871.60	Chennai (Madras)	755.80				
Bengaluru	702.43	Bengaluru	702.11				
Mumbai	606.63	Mumbai	575.24				
Ananthapur	414.15	Pathanmthitta (Quilon)	376.83				
Kolkata	341.20	Kolkata	371.21				
Hyderabad/Secunderabad	334.07	Ananthapur	309.09				
Pathanmthitta (Quilon)	323.62	Hyderabad/Secunderabad	301.40				
Ernakulam	226.00	Ahmedabad	236.45				
Ahmedabad	218.99	Ernakulam	208.67				
Pune	185.72	Madurai	181.32				
Madurai	177.08	Pune	177.62				
Krishna	158.34	Krishna	138.42				
Kangra/Dharamshala	144.97	Kangra/Dharamshala	115.59				
Chengalpattu/MGR/	112.49	Chengalpattu/MGR/	100.52				
Kancheepuram		Kancheepuram					
Kottayam	106.25	Kottayam	97.53				

TOP FIFTEEN RECIPIENT ASSOCIATIONS						
Foreign Contribution (Rs. in crore)						
Associations	2009-10	Associations	2008-09			
World Vision of India, Tamil Nadu	208.94	World Vision of India, Tamil Nadu	192.30			
Rural Development Trust, A.P.	151.31	Rural Development Trust, A.P.	154.76			
Shri Sevassubramania Nadar Educational Charitable Trust, Tamil Nadu	94.28	Mata Amritanandmayi Math, Kerala	116.39			
Believers Church India, Kerala	88.45	Jagadguru Kripalu Parishat (Shyama Shyam Dham), Delhi	108.72			
Caruna Bal Vikas, Tamil Nadu	82.60	Believers Church India	100.27			
Womens Development Trust, Andhra Pradesh	80.29	SOS Childrens Village of India, Delhi	83.08			
Sri Sri Jagadguru Shankaracharya, Karnataka	70.67	Womens Development Trust, Andhra Pradesh	81.57			
Action Aid, Karnataka	66.46	Bochasanwasi Akshar Purushottam Swaminarayan Sanstha, Gujarat	77.59			
Bal Raksha Bharat, Delhi	66.03	Action Aid, Karnataka	76.84			
SOS Childrens Village of India, Delhi	62.21	Caruna Bal Vikas, Tamil Nadu	73.87			
Love India Ministries, Kerala	62.04	Pratham – Mumbai Education Initiative, Maharashtra	66.71			
Oxfam Trust, Delhi	58.80	Plan International Inc., Delhi	66.29			
Plan International Inc., Delhi	55.36	Christian Children Fund Inc, Karnataka	61.79			
Tibetan Children's Village, Himachal Parades	53.49	Church's Auxiliary For Social Action, Delhi	61.20			
Missionaries of Charity, West Bengal	53.35	Sri Sri Jagadguru Shankaracharya, Karnataka	59.90			

Chart-8

RECEIPT AND UTILIZATION OF FOREIGN CONTRIBUTION TOWARDS TOP FIFTEEN PURPOSES					
Foreign Contribution (Rs. in crore)					
PURPOSE	2009-10	PURPOSE	2008-09		
Establishment Expenses	1482.58	Establishment Expenses	1330.35		
Rural Development	944.13	Rural Development	1111.23		
Welfare of Children	742.42	Welfare of Children	780.58		
Construction and maintenance of school/college	630.78	Construction and maintenance of school/college	662.86		
Grant of stipend /scholarship/ assistance in cash and kind to poor/deserving children	454.70	Relief/Rehabilitation of victims of natural calamities	429.08		
Research	358.46	Awareness about AIDS/ Treatment and rehabilitation of persons affected by AIDS	387.51		
Awareness about AIDS/ Treatment and rehabilitation of persons affected by AIDS	330.01	Construction/ Running of hospital/dispensary/ clinic.	373.42		
Welfare of orphans	298.16	Grant of stipend /scholarship/ assistance in cash and kind to poor/deserving children	365.18		
Relief/Rehabilitation of victims of natural calamities	266.77	Welfare of the orphans	322.85		
Non-formal education projects/coaching classes.	232.28	Research	313.48		
Construction Running of hospital/dispensary/ clinic.	227.86	Maintenance of priests/ preachers/other religious functionaries.	251.42		
Construction/Repair/ Maintenance of Places of worship.	206.22	Construction/Running of hostel for poor students.	213.70		
Holding of free medical/health/family welfare/immunization camps.	200.52	Awareness Camp/Seminar/ Workshop/Meeting/Conference.	199.14		
Construction and running of hostel for poor students.	192.53	Religious school/education of priests and preachers.	196.84		
Welfare/Empowerment of Women.	192.43	Non-formal education projects/ coaching classes.	193.36		

TRENDS OVER LAST 10 YEARS

YEAR	No. of registered Associations (As on 31 st March of Financial Year	No. of reporting Associations	Amount of Foreign Contribution (Rs. in Crore)
1999-2000	21,244	13,986	3924.63
2000-2001	22,924	14,598	4535.23
2001-2002	24,563	15,598	4870.52
2002-2003	26,404	16,590	5046.51
2003-2004	28,351	17,145	5105.46
2004-2005	30,321	18,540	6256.68
2005-2006	32,144	18,570	7877.57
2006-2007	33,937	18,996	11007.43
2007-2008	34,803	18,796	9,663.46
2008-2009	36,414	20,088	10,802.67
2009-2010	38,436	21,508	10,337.59

 $\underline{Annex-1}$ Purpose-wise details of utilization of Foreign Contribution during 2009-2010

Purpose	Amount
	(Rs. in Crore)
Establishment Expenses.	1482.58
Rural Development.	944.13
Welfare of Children.	742.42
Construction and maintenance of school/college.	630.78
Grant of stipend /scholarship/ assistance in cash and kind to	454.70
poor/deserving children.	
Research.	358.46
Awareness about AIDS/ Treatment and rehabilitation of persons affected by AIDS.	330.01
Welfare of orphans.	298.16
Relief/Rehabilitation of victims of natural calamities	266.77
Non-formal education projects/ coaching classes.	232.28
Construction Running of hospital/dispensary/ clinic.	227.86
Construction/Repair/Maintenance of Places of Worship	206.22
Holding of free medical/health/family welfare/immunization	200.52
camps.	
Construction/Running of hostel for poor students.	192.53
Welfare /Empowerment of Women.	192.43
Awareness Camp/Seminar/ Workshop/Meeting/Conference.	189.63
Maintenance of priests/preachers/other religious functionaries.	179.47
Religious school/education of priests and preachers.	149.58
Treatment/Rehabilitation of persons suffering from Leprosy	148.97
Education/Schools for the mentally challenged.	142.60
Environmental programmes.	131.34
Vocational Training- tailoring motor repairs, computers etc.	107.37
Construction and Management of Orphanage.	106.54
Religious functions.	98.21
Income generation projects/schemes .	96.94
Welfare of the physically and mentally challenged	94.06
Provision of free clothing/food to the poor, needy and destitute.	91.17
Agricultural activity	84.74
Supply of free medicine and medical aid, including hearing aids, visual aids, family planning.	78.43
visuai aids, faimiy piaming.	

Purpose	Amount
Micro-finance projects, including setting up banking co-operatives	(Rs. in Crore)
and self-help groups.	62.50
Purchase and supply of educational material-books, notebooks etc.	56.43
Welfare of the aged/widows.	56.08
Construction of community halls etc.	39.67
Construction and Management of old age home.	38.20
Publication and distribution of religious literature.	34.47
Survey for socio-economic and other welfare programmes .	32.55
Welfare of the Scheduled Tribes.	30.27
Celebration of national events (Independence/Republic day)/ festivals etc.	29.12
Digging of bore wells.	24.96
Welfare of the Scheduled Castes.	19.99
Maintenance of places of historical and cultural importance.	19.43
Sanitation including community toilets etc.	18.44
Help to the victims of riots/other disturbances.	18.26
Construction and Management of Dharamshala/shelter	17.62
Conducting adult literacy programmes	14.85
Animal husbandry projects	13.63
Theatre/Films.	12.16
Welfare of the Other Backward Classes.	10.81
Providing free legal aid/running legal aid centre.	8.91
Provision of aids such as Tricycles, calipers etc. to the	6.61
handicapped	6.61
Cultural Shows.	5.89
Treatment/Rehabilitation of drug addicts.	4.73
Holding sports meet.	1.59
Preservation of ancient/tribal etc. art forms	0.98
Setting up and running handicraft centre/cottage and khadi industry/social forestry programme.	0.89

Annex - 2

Details of purpose-wise donations from donor countries

Amount (Rs. In crore)

Purpose	U.S.A	Germany	U.K.	Italy	Netherlands
Activities other than those mentioned	486.65	208.13	171.84	100.60	61.57
below					
Welfare of children.	317.59	67.04	51.83	37.36	41.81
Establishment of Corpus Fund.	231.38	8.01	23.62	7.28	3.49
Rural Development.	149.97	112.61	86.27	24.82	68.70
Research	137.84	10.60	35.97	2.46	17.30
Construction and maintenance of school/college.	136.23	59.36	40.65	48.74	21.96
Awareness about AIDS/Treatment and rehabilitation of persons affected by AIDS.	118.12	9.29	40.38	3.65	10.19
Holding of free medical/health/family welfare/ immunization camps.	105.32	10.67	12.57	4.45	3.96
Construction / Repair / Maintenance of places of worship.	97.75	21.92	11.30	12.86	0.54
Grant of stipend/scholarship/assistance in cash and kind to poor/deserving children.	94.41	30.32	69.82	69.52	12.68
Non-formal education projects/coaching classes.	93.43	6.82	29.09	4.08	13.17
Construction /Running of hospital/dispensary/clinic.	75.63	19.00	36.28	13.33	4.25
Awareness Camp/Seminar/ Workshop/Meeting/Conference.	64.52	19.75	16.60	3.37	18.88
Other expenses.	64.18	32.14	38.60	26.90	7.80
Maintenance of priests/preachers/ Other religious functionaries.	61.57	31.82	5.48	24.95	1.18
Religious schools/education of priests And preachers.	60.64	16.10	5.32	13.48	2.45
Income generation projects/schemes.	59.36	2.62	5.67	4.24	1.24
Welfare of the orphans.	57.94	39.77	28.89	13.32	32.16
Construction/Extension/Maintenance Of office, administrative and other buildings.	43.96	45.43	22.36	40.53	9.95

Purpose	U.S.A	Germany	U.K.	Italy	Netherlands
Relief/Rehabilitation of victims of natural calamities.	42.93	38.45	35.37	4.55	12.40
Religious functions.	39.95	16.34	7.84	4.56	0.60
Welfare/Empowerment of women.	38.07	27.81	25.75	5.60	18.89
Payment of salaries/honorarium.	37.25	5.92	25.66	0.73	1.77
Purchase and supply of educational material-book, notebooks etc.	37.03	2.39	3.05	0.63	2.25
Construction and running of hostel for poor students.	36.20	25.93	11.44	21.53	9.30
Education/schools for the mentally challenged.	35.85	8.75	20.82	9.37	8.49
Establishment expenses.	32.99	7.41	11.79	6.19	3.83
Supply of free medicine, and medical aid, including hearing aids, visual aids, family planning.	27.08	7.70	10.32	1.19	4.48
Provision of free clothing/food to the poor, needy and destitute.	25.96	7.67	4.49	6.19	2.85
Construction and Management of Orphanage.	25.11	20.05	9.22	7.40	3.10
Publication and distribution of religious literature.	24.41	0.74	3.06	0.06	0.04
Purchase of land.	20.58	3.54	5.81	13.82	1.85
Welfare of the physically and mentally challenged.	20.37	7.63	12.60	5.18	15.63
Construction of community halls etc.	19.12	3.71	1.34	5.79	0.59
Digging of bore wells.	18.75	0.68	0.59	0.93	0.03
Treatment/Rehabilitation of persons suffering from leprosy.	18.22	10.49	25.87	4.97	2.37
Construction and Management of old age home.	17.84	6.89	0.81	0.59	0.32
Environmental programs.	17.52	22.98	16.88	0.79	19.19
Vocational training-tailoring, motor repairs, computers etc.	15.52	22.87	4.59	8.06	10.53
Agricultural activity	14.96	6.80	10.70	1.77	22.34
Celebration of National events (Independence/Republic day)/ festivals etc.	12.31	2.70	1.71	0.15	0.87
Survey for socio-economic and other welfare programs.	8.00	3.38	2.37	0.45	3.84

Purpose	U.S.A	Germany	U.K.	Italy	Netherlands
Asset building	7.52	3.92	1.67	10.30	0.27
Conducting adult literacy programs.	7.42	0.90	1.27	0.07	0.71
Sanitation including community toilets etc.	6.54	0.95	5.08	0.06	1.22
Micro-finance projects, including setting up banking co-operatives and self-help groups.	5.73	2.17	6.23	0.64	18.90
Animal husbandry projects.	5.04	0.06	4.28	0.27	0.18
Construction and Management of Dharamshala/shelter.	4.54	5.95	0.46	1.72	0.37
Theatre/Films.	4.10	0.00	0.15	0.00	0.62
Welfare of the aged/widows.	3.77	5.09	13.12	0.28	0.27
Welfare of the Scheduled Tribes.	3.67	4.41	6.47	0.55	2.95
Help to the victims of riots/other disturbances.	2.90	2.68	1.67	1.37	1.36
Welfare of the Scheduled Castes.	2.85	1.81	6.18	0.06	0.67
Maintenance of places of historical & cultural importance.	1.64	0.70	1.91	0.46	0.27
Holding sports meet.	1.18	0.00	0.00	0.00	0.00
Treatment/Rehabilitation of drug addicts.	1.16	0.77	0.14	0.20	0.04
Provision of aids such as Tricycles, calipers etc. to the handicapped.	1.14	0.41	0.58	0.00	0.28
Cultural shows.	1.11	0.18	0.00	0.16	0.00
Providing free legal aid/Running legal aid centre.	0.84	1.99	0.17	0.00	1.18
Publication of newsletter/literature/books etc.	0.77	0.35	1.65	0.11	0.77
Preservation of ancient/tribal etc. art forms.	0.54	0.00	0.03	0.00	0.01
Welfare of the Other Backward Classes.	0.50	1.65	2.86	0.69	0.37
Setting up and running handicraft centre/cottage & Khadi industry/social forestry pro.	0.22	0.00	0.11	0.00	0.12

<u>Annex – 3</u>

Top Recipient Associations

Name of the Association	Amount (Rs. in Crore)
World Vision of India, Tamil Nadu	208.94
Rural Development Trust, Andhra Pradesh	151.31
Shri Sevassubramania Nadar Educational Charitable Trust, Tamil Nadu	94.28
Believers Church India, Kerala	88.45
Caruna Bal Vikas, Tamil Nadu	82.60
Womens Development Trust, Andhra Pradesh	80.29
Sri Sri Jagadguru Shankaracharya, Karnataka	70.67
Action Aid, Karnataka	66.46
Bal Raksha Bharat, Delhi	66.03
SOS Childrens Village of India, Delhi	62.21
Love India Ministries, Kerala	62.04
Oxfam Trust, Delhi	58.80
Plan International Inc., Delhi	55.36
Tibetan Childrens Village, Himachal Pradesh	53.49
Missionaries of Charity, West Bengal	53.35
Sri Sathya Sai Central Trust, Andhra Pradesh	52.68
Population Services International, Delhi	49.53
Aga Khan Foundation, Delhi	49.17
Gospel For Asia, Kerala	48.91
Bochasanwasi Akshar Purushottam Swaminarayan Sanstha, Gujarat	48.22
Compassion East India., West Bengal	48.19
Church's Auxiliary For Social Action., Delhi	44.44
A.M.G. India International., Andhra Pradesh	44.30
Pratham Mumbai Education Initiative., Maharashtra	44.23
Caritas India., Delhi	43.58

<u>Annex – 4</u>
State /Union Territory-wise details of Reporting Associations

State/ Union Territory	Number of Associations	Amount received (Rs. in crore)
Delhi	1385	1815.91
Tamil Nadu	3218	1663.31
Andhra Pradesh	2521	1324.87
Karnataka	1581	982.96
Maharashtra	1702	920.98
Kerala	1632	891.83
West Bengal	1821	558.72
	1011	393.97
Gujarat		
Uttar Pradesh	1305	217.87
Orissa	1240	214.32
Jharkhand	465	159.65
Himachal Pradesh	109	145.02
Madhya Pradesh	419	142.62
Bihar	832	138.78
Rajasthan	374	127.79
Uttarakhand	281	103.57
Assam	253	93.10
Punjab	114	87.38
Chhattisgarh	231	64.99
Meghalaya	123	63.91
Manipur	265	36.81
Puducherry	84	32.91
Nagaland	78	29.03
Haryana	116	28.07
Jammu & Kashmir	79	26.18
Goa	105	14.34
Andaman & Nicobar Islands	12	10.72
Chandigarh	41	9.07
Arunachal Pradesh	23	9.04
Mizoram	34	8.38
Tripura	32	7.24
Sikkim	8	3.11
Dadra & Nagar Haveli	14	1.09
Daman and Diu	00	0.00
Total	21508	10337.59

Annex - 5

Top Recipient Districts

District	No. of Associations	State	Amount (Rs. in crore)
Chennai (Madras)	717	Tamil Nadu	871.60
Bengaluru	812	Karnataka	702.43
Mumbai	694	Maharashtra	606.63
Ananthapur	111	Andhra Pradesh	414.15
Kolkata	516	West Bengal	341.20
Hyderabad/Secunderabad	404	Andhra Pradesh	334.07
Pathanmthitta (Quilon)	138	Kerala	323.62
Ernakulam	330	Kerala	226.00
Ahmedabad	244	Gujarat	218.99
Pune	257	Maharashtra	185.72
Madurai	323	Tamil Nadu	177.08
Krishna	183	Andhra Pradesh	158.34
Kangra/Dharamshala	43	Himachal Pradesh	144.97
Chengalpattu/MGR/ Kancheepuram	214	Tamil Nadu	112.49
Kottayam	230	Kerala	106.25
Guntur	205	Andhra Pradesh	97.65
24 Parganas-(S and N)	517	West Bengal	94.04
Thiruchirapalli	255	Tamil Nadu	89.40
Tirunelveli(Kattabomman)	176	Tamil Nadu	88.16
Thiruvananthapuram	176	Kerala	79.97
Chikamagalur	24	Karnataka	74.28
Dehradun	121	Uttarakhand	73.46
Ranga reddy	124	Andhra Pradesh	69.72
Mysore	128	Karnataka	67.71
Dindigul (Anna)	252	Tamil Nadu	64.85

Annex - 6

Top Donor Agencies

Donor	Country	Amount (Rs. in crore)
Gospel For Asia Inc., USA	United States of America	232.71
Fundacion Vicente Ferrer, Barcelona, Spain	Spain	228.60
World Vision Global Centre	United States of America	197.62
Compassion International, USA	United States of America	131.57
HCL Holdings Private Ltd.	Mauritius	94.28
M/s Om Foundation, USA	United States of America	63.96
Population Service International	United States of America	50.91
Oxfam GB	United Kingdom	44.52
Save The Children	United Kingdom	44.15
EED-Evangeischer Entwickkugsdienst e.v.	Germany	44.01
Univercity of Manitoba	Canada	41.11
Bill & Melnda Gates Foundation	United States of America	39.70
Plan International	United States of America	38.61
SOS Kinderdorf International	Austria	34.01
Wort & Tata Algemeinel Missions Geseliehaft	Germany	29.48
General Conference of Seventh Day Adventists	United States of America	29.29
Oxfam (India) Trust	United Kingdom	27.92
The Bill & Mellinda Gates Foundation	United States of America	27.82
Ahmadiyya Muslim Association	United Kingdom	26.15
Kinder Not Hilfe e.v. (KNH)	Germany	25.46
The Nippon Foundation	Japan	24.72
International Development Enterprises (IDE)	United States of America	24.59
Red EEn Kind Netherlands	Netherland	21.93
Caritas India	India	20.68
International HIV/AIDS Alliance	United Kingdom	20.61

$\underline{Annex-7}$

Donor country-wise details

Country	Amount of foreign contribution (Rs. '000)	Country	Amount of foreign contribution (Rs.'000)
United States of America	31057291	Malagasy (Madagascar)	6416
Germany	10463053	Croatia	6164
United Kingdom	10386791	Iran	6049
Italy	5834756	Fiji	5633
Netherlands	5094592	Ethiopia	4909
Spain	4372530	Ghana	4535
Switzerland	3020648	Morocco	4277
Canada	2979813	Bhutan	4107
France	1891255	Bahamas	4030
Australia	1482810	Myanmar	3850
United Arab Emirates	1331547	Lebanon	3767
Belgium	1220466	Mozambique	3639
Austria	1121018	Mexico	3588
Sweden	1057903	Zimbabwe	3407
Mauritius	1010185	Egypt	3190
Japan	671404	Vietnam	3029
Ireland	587203	Liberia	2792
Singapore	575643	Westem Samoa	2788
Hong Kong	527596	Peru	2735
Norway	497777	Columbia	2714
Denmark	482698	Mongolia	2398
Kuwait	321628	Lithuania	2272
New Zealand	298942	Bulgaria	2082
Finland	281414	Barbados	1943
Other (Tibet)	214302	Jordan	1627
Luxembourg	206080	Belarus	1597
Malaysia	173857	Cambodia	1527

Country	Amount of foreign contribution (Rs.'000)	Country	Amount of foreign contribution (Rs.'000)	
Czech Republic	171177	Bosnia	1362	
Others	167807	Kazakhstan	1274	
Philippines	163385	Gambia	1193	
Taiwan	145738	Ukraine	1130	
South Africa	137168	Turkey	1126	
Kenya	137122	Uruguay	1105	
Thailand	132402	Maldives	1029	
Nepal	124562	Bolivia	900	
South Arabia	116539	Sudan	822	
Qatar	114070	Estonia	765	
Oman	98612	Anguilla	751	
Swaziland	76249	Brunei	689	
South Korea	73080	Algeria	574	
Portugal	72911	Ivory Coast	543	
Sri Lanka	64100	New Caledonia	519	
Iceland	61122	Latvia	508	
Poland	46331	Cayman Island	499	
Indonesia	45071	Ecuador	326	
Vatican City	44969	Netherlands Antilles	324	
Trinidad and Tobago	42722	Tajikistan	307	
Russia	42020	Malawi	306	
Panama	35847	Libya	253	
Bahrain	35697	Cameroon	213	
Malta	34647	Dominica	200	
Liechtenstein	31535	Macau	190	
Botswana	30509	Sierra Leone	175	
China	28835	Kyrgyzstan	147	
Israel	27625	Syria	143	
Venezuela	26344	Burkina Faso	126	
Greece	23930	Paraguay	110	
Iraq	21352	Herzegovina	108	
Slovakia	20250	Namibia	101	
Afghanistan	19962	Mauritania	86	
Tanzania	19734	Tunisia	72	

Country	Amount of foreign contribution (Rs. '000)	Country	Amount of foreign contribution (Rs.'000)
Cyprus	19687	Papua New Guinea	64
Brazil	18363	Grenada	47
Suriname	17845	Palestine	46
Uganda	17350	Costa Rica	44
Romania	17060	Guinea	43
Reunion Island	16788	Angola	35
Slovenia	16039	Laos	33
Monaco	16024	Uzbekistan	30
Nigeria	15970	Gabon	18
Chile	13392	Niger	14
Seychelles	13047	Belize	14
Jamaica	12541	Tonga	13
Pakistan	12084	Guatemala	13
Zambia	11656	St. Vincent and the Grenadines	11
Senegal	10220	North Korea	4
Argentina	9077	San Marino	3
Bangladesh	8651	El Salvador	1
Hungary	8019	Cuba	1
Congo	7450	Cape Verde Island	0.04
Yemen	7197		
Total			89978561